SN3002

2-Port RS-232 Secure Device Server - TAA Compliant





Instantly Connect Serial Devices with Secure Access

SN3002 Secure Device Server

An easy-to-use, secure, and reliable solution makes it easier to connect a wide range of serial devices to an IP-based Ethernet LAN in an instant. The ATEN SN3002 series of Secure Device Servers provide simple, fast serial-to-Ethernet connectivity, allowing users to remotely access serial RS-232 devices from a PC located anywhere. With various reliable features, the SN3002 solution is ideal for commercial and industrial process control applications.



Serial-to-Ethernet



Surge Protection



1.5 kV Magnetic Isolation



ATEN

3-step Web Console



RS-232

Power Redundancy

Surge and Isolation Protection Ensure System Stability

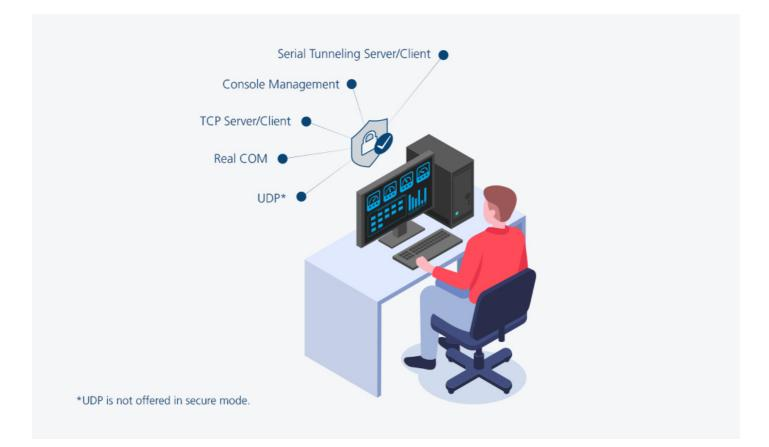
Surge protection is a vital aspect of any facility's coordinated electrical protection to ensure safe and reliable operation. To this end, in addition to 1.5kV magnetic isolation protection for Ethernet signals, the SN3002 series of Secure Device Servers feature surge protection for serial, Ethernet, and power that prevent an uncontrolled increase in voltage spikes or current. Furthermore, as well as industrial safety standards compliance, they are also tested to meet IEC 61000-4 surge wave form requirements to ensure system stability and reliability.



Level-up Device Security at Every Stage

The growing numbers of cyber attacks in the industrial IoT era has the potential to bring down systems and cause huge losses of time and money. In order to avoid potential vulnerability risks, enterprises need a multi-layered defense system to ensure secure data transmissions that include regular firmware upgrades, as well as various encrypted forms of authentication and access control. SN3002 secure serial-to-Ethernet solutions are equipped with security functions at every level, including network access control and user authentication, data integrity and confidentiality. Furthermore, with an operation mode available for advanced security functions, you can acquire any field data needed and provide frontline protection.





The SN3002 series offers a broad choice of operation modes to help different types of serial devices to be seen on the network including Real COM, TCP, Serial Tunneling, Console Management and UDP. With each operation mode SN3002 models are equipped with advanced secure functions to assist users in streamlining operations and ensuring serial data is securely transmitted.

*UDP is not offered in secure mode.

Easy Setup with Web Console and Telnet/SSH Console

The SN3002 series offers a 3-step setup web console for fast installation. Its browser access is supported via an intuitive multi-language features that facilitate a quick setup and control of the devices in just three configuration steps to activate the application. This makes the connection simple and fast, and users can complete it in an average of only one minute. Moreover, for bandwidth sensitive applications, a Telnet/SSH console is also available as a low-bandwidth solution.



Intuitive web console for fast configuration



Terminal-based access via Telnet/SSH console for low-bandwidth applications

Contact Us

Get a quote for this product or get in touch with our sales experts

Get Quote

Contact Sales



Ultra-Low Power Consumption

Operates in standby mode of less than 1W for power critical applications or cost saving.

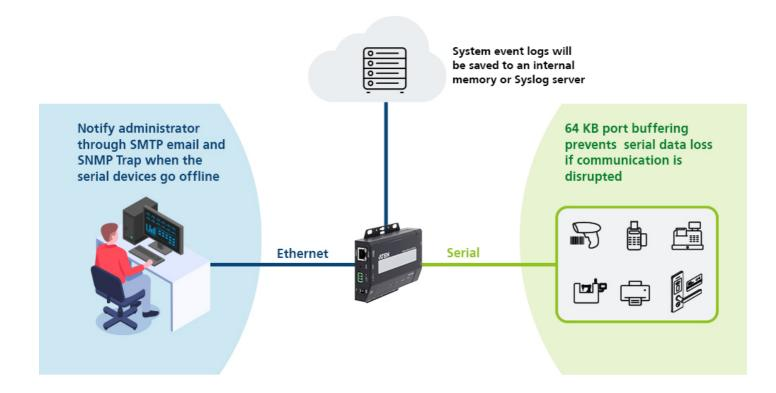


Redundant Power

Ensures constant system availability and uptime in industrial environments.

Easy to Troubleshoot

ATEN understands the seriousness of data loss and breaches. The SN3002 series features 64 KB port buffering to prevent data loss in case a network is down, and event notifications will be sent automatically by SMTP email and SNMP Trap if serial devices go offline due to power failure, or trigger a user defined error. Moreover, system event logs are available to record and track operation history, and can be saved to internal memory or Syslog server, so you can retrieve data for monitoring and troubleshooting at any time.



Target Applications

The SN3002 series enables instant networking of serial devices and can be deployed in a variety of commercial applications and industrial process automation environments that require serial-to-Ethernet connectivity. These include POS, access control, SCADA systems, environment monitoring, sensor monitoring, device management, remote site management, and more.



Versatile Mounting Options

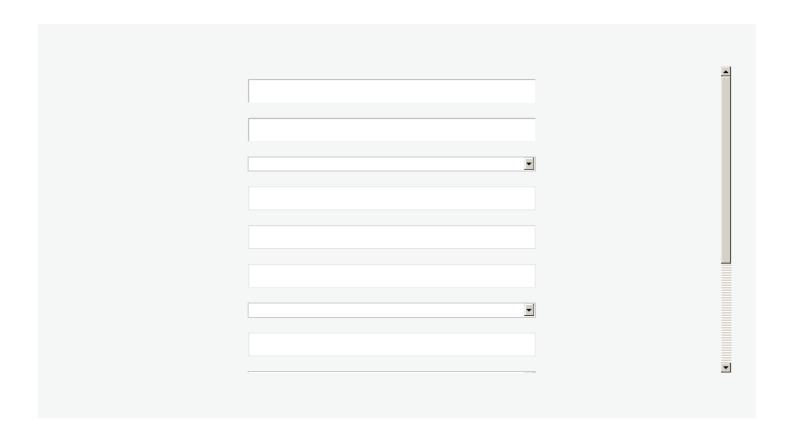
The SN3002 series can be flexibly mounted in various installation environments, so you can easily configure them to your workplace. Mounting options include wall, desktop, DIN rail mounting, or rack mounting (with optional kit <u>VE-RMK1U</u>) as required.



Product Comparison

Talk to Our Experts

If you prefer to have ATEN contact you, please complete the form and a representative will be in touch with you shortly



Features

ATEN SN3000 series Secure Device Servers are external IP-based network devices that securely connect legacy serial RS-232 devices to an Ethernet network to be accessed remotely from a computer located anywhere, allowing you to expand the number of serial ports for any host computer over a network.

The SN3000 series is especially suited for industrial process control applications, given the abundant use of the Supervisory Control and Data Acquisition (SCADA) systems across many industries for collecting data from PLCs, meters, and sensors via serial ports. The SN3000 series bidirectionally translates data between serial and Ethernet formats, and facilitates access to the data from all data collection instruments from local and remote sites through an Ethernet network.

The SN3000 series has a number of useful operation modes. It supports secure TCP server / client, secure serial tunneling server / client, secure Real COM, and console management modes for security-critical applications, such as telecom, access control, and remote site management.

· Serial-to-Ethernet Connectivity

- · 2 RS-232 serial ports for secured serial data over Ethernet transmission
- Secured operation modes Secure Real COM, Secure TCP Server / Client, Secure Serial Tunneling Server / Client, Console Management (SSH), and Console Management Direct (SSH)
- Standard operation modes Real COM, TCP Server / Client, Serial Tunneling Server / Client, UDP, Console Management (Telnet), and Console Management Direct (Telnet)
- Real COM, Real TTY, and Fixed TTY drivers for Windows, Linux, and UNIX
 Convenient console management access via Java viewer (SSH/Telnet) or third-party clients such as PuTTY
- Easy console port access via Java viewer and Sun Solaris ready ("break-safe")
- · Multiple users can simultaneously access the same port up to 16 connections per port

Hardware

- · Redundant power input (power jack and terminal block) for fail-safe power
- Surge protection for serial, Ethernet, and power DIN-rail mounting, wall mounting, rack mounting, and desktop installation available Supports baud rates of 110, 134, 150, 300, 600, 1200, 1800, 2400, 4800, 7200, 9600, 19200, 38400, 57600, 115200, 230.4k, 460.8k, 921.6k bps

Security

- · Supports secured login from browsers with TLS 1.2 data encryption and RSA 2048-bit certificates
- Configurable user permissions for port access and control
- Local and remote authentication and login
- Third-party authentication (e.g. RADIUS)
- · IP address filter for security protection

System Management

- Browser access with an intuitive GUI design
- Web-based quick setup wizard for fast configuration Terminal-based access with a menu-driven UI via Telnet / SSH
- Online / Offline detection of connected serial devices (including terminal blocks) automatically sending event notifications when the devices are offline (e.g. power failure) for device status monitoring
- System event logs will be saved to an internal memory or Syslog server Port logs will be saved to an internal memory or Syslog server
- SNMP agent (v1/v2c)
- Event notification supports notification of SMTP email and SNMP Trap (v1/v2c)
- Backup / Restore system configuration and upgradeable firmware 64 KB port buffer prevents data loss when the network is down
- NTP for time server synchronization
- Multi-language web-based GUI

Specification

Network 1 Power 1 Switches 1 Reset 1 LEDs 1 Power 1 Status 1 10/100 Mbps 2	2 x DB-9 Male 1 x RJ-45 Female 1 x DC Jack 1 x 3-pole Terminal Block 1 x Semi-recessed Pushbutton 1 (Green) 1 (Yellow Green/Red)
Network 1 Power 1 Switches Reset 1 LEDs Power 1 Status 1 10/100 Mbps 2	1 x RJ-45 Female 1 x DC Jack 1 x 3-pole Terminal Block 1 x Semi-recessed Pushbutton 1 (Green)
Power 1 Switches Reset 1 LEDs Power 1 Status 1 10/100 Mbps 2	1 x DC Jack 1 x 3-pole Terminal Block 1 x Semi-recessed Pushbutton 1 (Green)
1 Switches Reset 1 LEDs Power 1 Status 1 10/100 Mbps 2	1 x 3-pole Terminal Block 1 x Semi-recessed Pushbutton 1 (Green)
Reset 1 LEDs 1 Power 1 Status 1 10/100 Mbps 2	1 (Green)
LEDs Power 1 Status 1 10/100 Mbps 2	1 (Green)
Power 1 Status 1 10/100 Mbps 2	
Status 1 10/100 Mbps 2	
10/100 Mbps 2	1 (Yellow Green/Red)
Ports 2	2 (Green/Orange)
	2 (Green/Orange)
	DC Jack: 9VDC (Power Adapter: 9VDC, 100-240VAC 50~60 Hz) Terminal Block: 9-48 VDC
	DC9V:0.769W:4BTU DC48V:0.939W:4BTU
Interfaces	
B D P S	RS-232: TxD, RxD, RTS, CTS, DTR, DSR, DCD, GND Baud Rate: 110, 134, 150, 300, 600, 1200, 1800, 2400, 4800, 7200, 9600, 19200, 38400, 57600, 115200, 230400, 460800, 921600 bps Data Bits: 5, 6, 7, 8 Parity: None, Even, Odd, Space, Mark Stop Bits: 1, 1.5, 2 Flow Control: RTS/CTS, DTR/DSR, XON/XOFF
	10/100 Base TX Built-in 1.5 kV Magnetic Isolation Protection
. E E II II II II II II II II S	EMC: EN 55032/35 EMI: CISPR 32, FCC Part 15B Class A EMS: EC 61000-4-2 ESD: Contact: 4 kV; Air: 8 kV EC 61000-4-3 RS: 80 MHz to 1 GHz: 3 V/m EC 61000-4-4 EFT: Power: 1 kV; Signal: 0.5 kV EC 61000-4-4 EFT: Power: 2 kV (Power Adapter), 1kV (Terminal Block); Signal: 1 kV EC 61000-4-5 Surge: Power: 2 kV (Power Adapter), 1kV (Terminal Block); Signal: 1 kV EC 61000-4-6 CS: 150 kHz to 10 MHz: 3 V/m; 10 kHz to 30 MHz: 3 to 1 V/m; 30 kHz to 80 MHz: 1 V/m EC 61000-4-8 PFMF EC 61000-4-11 DIPs Safety: UL 60950-1 and UL 62368-1 standards compliant RoHS
Environmental	
Operating Temperature 0	0 - 60°C
Storage Temperature -4	40 - 75°C
Humidity 5	5 ~ 95% RH, Non-condensing
Physical Properties	
Housing M	Metal
Weight 0.	0.21 kg (0.46 lb)
	9.80 x 11.70 x 2.60 cm (3.86 x 4.61 x 1.02 in.)
Installation D	Desktop, Wall Mounting, Din-Rail Mounting, Rack Mounting (with VE-RMK1U)
Others R	Rack mounting kit (VE-RMK1U) is sold separately.
Note Fo	For some of rack mount products, please note that the standard physical dimensions of WxDxH are expressed using a LxWxH format.

Diagram

